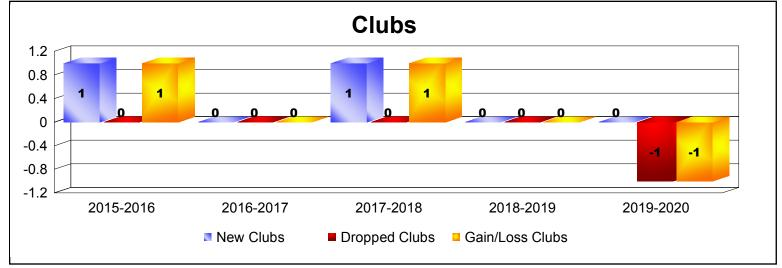
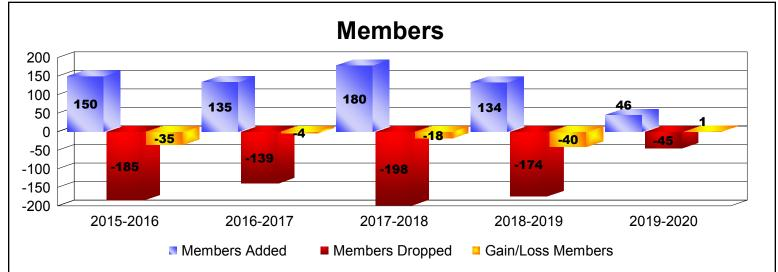
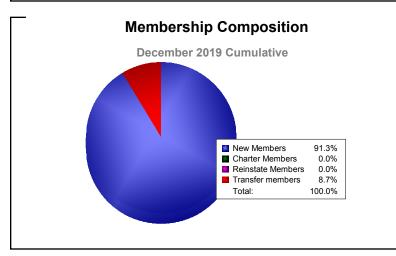
District 103 C

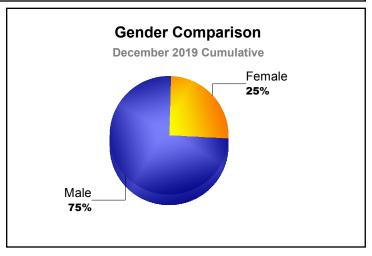
As of December 2019 Cumulative

Year	New Clubs	Dropped Clubs	Gain/ Loss Clubs	New Members	Charter Members	Reinstate Members	Transfer Members	Total Member Added	Total Members Dropped	Gain/ Loss Members
2015-2016	1	0	1	116	23	1	10	150	-185	-35
2016-2017	0	0	0	122	1	5	7	135	-139	-4
2017-2018	1	0	1	139	20	7	14	180	-198	-18
2018-2019	0	0	0	114	0	5	15	134	-174	-40
2019-2020	0	-1	-1	42	0	0	4	46	-45	1
Average	0	0	0	107	9	4	10	129	-148	-19









MBR0065 Page 1 of 1 1/6/2020 4:32:17AM